

OIL PUMP TYPE J GEAR SIZES 4-6-7

J

J - 11 - Ed 13 - September 2013

PUMP

This is a general specification leaflet; for specific applications not covered herein, contact Suntec.

The SUNTEC **J** oil pump incorporates a pressure regulating valve with (or without) cut-off function*.

APPLICATIONS

- Light and medium oil.
- One or two-pipe system.
- Normally associated with in-line solenoid valve.

PUMP OPERATING PRINCIPLE

The gear set draws oil from the tank through the built-in filter and transfers it to the valve that regulates the oil pressure to the nozzle line. All oil that does not go through the nozzle line will be dumped through the valve back to the return line in two pipe installation or, if it is a one-pipe installation, back to the suction port in the gear-set. In that case, the by-pass plug must be removed from the return port and the return port sealed by steel plug and washer.

The valve also has a cut-off function* as follows:

During starting period when the gear-set speed is increasing, all the oil passes through a special flat on the piston, back to the return. Once the speed reaches a certain value and the flow can no longer pass through this flat, then the pressure increases rapidly overcoming the valve spring force and opens the valve.

During the stop sequence, the gear-set speed slows down and the valve closes when the gear-set capacity is lower than the flat flow.

The cut-on and cut-off speeds depend on the gear-set size and set pressure.

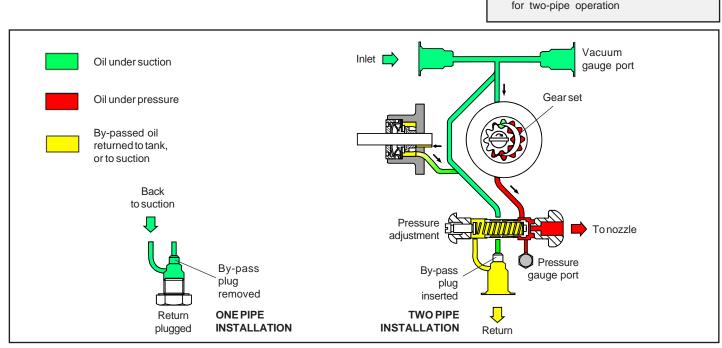
Bleed:

Bleeding in two pipe operation is automatic, but it may be accelerated by loosening the plug in a pressure gauge port.

In one pipe operation, a pressure port must be opened to bleed the system.

* Owing to the presence of the nozzle by-pass hole, J 1002 and 1003 models have no cut-off function. Cut-off must be provided by an external solenoid valve.

IDENTIFICATION (Not all model combinations are available. Consult your Suntec representative) J: Pressure regulation Gear set capacity (see pump capacity curves) Strainer Shaft rotation and nozzle location (seen from shaft end) A : clockwise rotation/ right hand nozzle. B: clockwise rotation/ left hand nozzle. C: anti clockwise rotation/ left hand nozzle. D: anti clockwise rotation/ right hand nozzle. Pressure range B:7-14 bars C:10-21 bars E: 10-30 bars 6 C Α C 1 001 5 P Flange mounting 000 : conical connection threads cut-off function 001 : cylindrical connection threads cut-off function 002 : cylindrical connection threads by-pass nozzle, no cut-off function 003 : conical connection threads by-pass nozzle, no cut-off function Revision number . 5 : for J4 and J6 4: for J7 Installation P: by-pass plug installed in return port

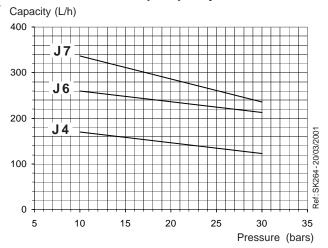


TECHNICAL DATA

General

Mounting	Flange mounting according to EN 225.		
	Models 1000/1003	Models 1001/1002	
Connection threads	Conical	Cylindrical (according to ISO 228/1)	
Inlet and return	1/4"NPTF	G 1/2	
Nozzle outlet	1/8"NPTF	G 1/4	
Pressure gauge port	1/8"NPSF	G 1/8	
Vacuum gauge port	1/4"NPTF	G 1/2	
Valve function	Pressure regulating and cut-off (except for J 1002 and		
	J 1003 models).		
Strainer	Open area: 45 cm²		
Opening size : 170 μm		μm	
Shaft	Ø 11mm according to EN 225.		
By-pass plug	Inserted in return port for 2 pipe system;		
	to be removed with a 3/16" Allen key for 1 pipe system.		
Weight	4 kg		

Pump capacity



Viscosity = 5 cSt - rated speed = 2850 rpm

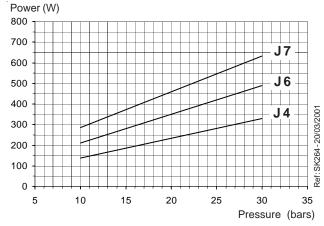
Data shown take into account a wear margin.

Do not oversize the pump when selecting the gear capacity.

Hydraulic data

Nozzle pressure range	Delivery pressure setting		
B:	7 - 14 bars	7 bars	
C:	10 - 21 bars	12 bars	
E:	10 - 30 bars	12 bars	
Operating viscosity	3 - 75 mm²/s (cSt)		
Oil temperature	0 - 90°C in the pump.		
Inlet pressure	1,5 bars max.		
Return pressure	1,5 bars max.		
Suction height	0,45 bars max. vacuum to prevent air separation from oil.		
Rated speed	3600 rpm max.		
Torque (@ 45 rpm)	0,30 N.m		

Power consumption



Viscosity = 5 cSt - Rated speed = 2850 rpm

PUMP DIMENSIONS

Example shows "C" rotation and nozzle outlet.

